

Degree and Credit Hour Trends Report Worksheet

Requestor:	Curriculum to	Due: 2/4/23									
Coordinator:	Karen	Karen Kittle									
Report to consist of the	following:										
						V-					
Degree Prefixes:	MDA, AASK										
Course Codes:	MDA	MEDICA	L ASSIS	TING NOLOGY							
	MED	MEDI CA	Z TECH,	NOLOGY							
Bookmarks:											
	T = =	5	000 1			1,000					
Intro Section:	Program T	100%									
	<u>Program P</u>	<u>Prefix</u> Table	or Contents	MDA		100%					
Degree Trends Section:	Program T	100%									
	Program P	refix Degree	e Trends Si	ummary		100%					
		refix Ten Ye		•		100%					
	Program P	refix Rate o	f Change			100%					
	Program P	Program Prefix_Three Year Moving Mean									
	College-wi	100%									
						7.					
Credit Hour Trends											
Section:		100%									
:		<u>de</u> Credit H		Summary		100%					
		de Ten Yea				100%					
		de Three Ye		Mean		158%					
		de Rate of 0				158%					
	College-wi	de Ten Yea	r Trend			100%					

send of Eleanor 3/4/03

Institutional Research Report

Medical Assisting (1992 - 2002)
Degree and Credit Hour Trends Reports
for
Curriculum Review Committee



TABLE OF CONTENTS

Medical Assisting Degree Trends Report

MDA Degree Trends Summary

MDA Ten Year Trend

MDA Rate of Change

MDA Three Year Moving Mean

College-wide Ten Year Trend

Medical Assisting Credit Hour Trends Report

MDA Credit Hour Trends Summary

MDA Ten Year Trend

MDA Three Year Moving Mean

MDA Rate of Change

College-wide Ten Year Trend

Medical Technology Credit Hour Trends Report

MDA Credit Hour Trends Summary

MDA Ten Year Trend

MDA Three Year Moving Mean

MDA Rate of Change

College-wide Ten Year Trend



Degree Trends Report Medical Assisting MDA 2001-02

Prepared by:
Oakland Community College
Office of Institutional Research
March 3, 2003

Oakland Community College Degrees Trends Report Medical Assisting (MDA) 1992-93 through 2001-02

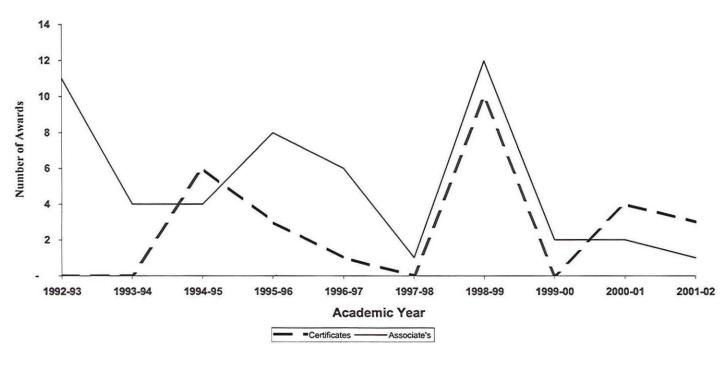
The Degree Trends Report is developed by the Office of Institutional Research based on data compiled from official college records which are submitted to the State of Michigan for IPEDS (Integrated Post-Secondary Education System) Annual Degrees Conferred Report. The Degrees Trends Report examines trends of OCC degrees, based on specific programs. The standard format offers information on certificates and associate's degrees awarded. In the event that a given program offers only a certificate or an associate's degree, information describing the other type of award will not be provided.

Trends over a specified period of time are illustrated by the following graphs for Medical Assisting (MDA)

- Ten year trend showing the annual awards conferred in Medical Assisting
- Rate of change in annual awards conferred in Medical Assisting
- The three year Moving Mean for annual awards conferred in Medical Assisting
- Ten year trend in awards conferred collegewide.

Questions regarding this report can be addressed to the Office of Institutional Research at (248) 341-2123

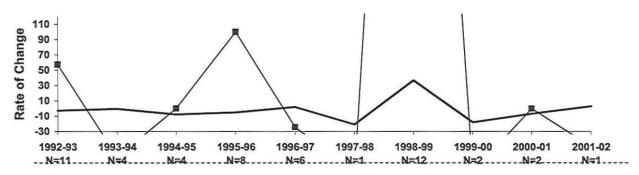
Oakland Community College Associates Degrees and Certificates Awarded Medical Assisting 1992-93 through 2001-02



Academic Yr.	Certificates	<u>Associates</u>
1992-93	0	11
1993-94	0	4
1994-95	6	4
1995-96	3	8
1996-97	1	6
1997-98	0	1
1998-99	10	12
1999-00	0	2
2000-01	4	2
2001-02	3	1

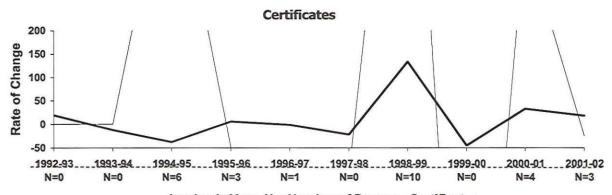
Oakland Community College Rate of Change in Annual Awards College-wide 1992-93 through 2001-02

Associate's Degrees



Academic Year, N = Number of Program Degrees



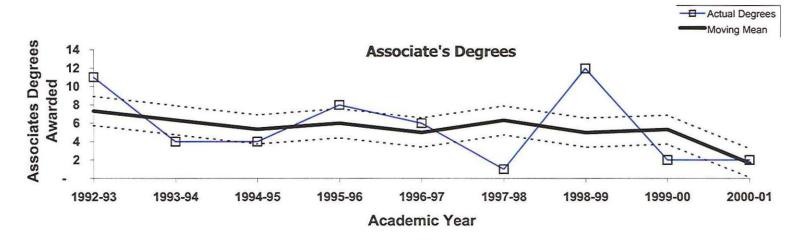


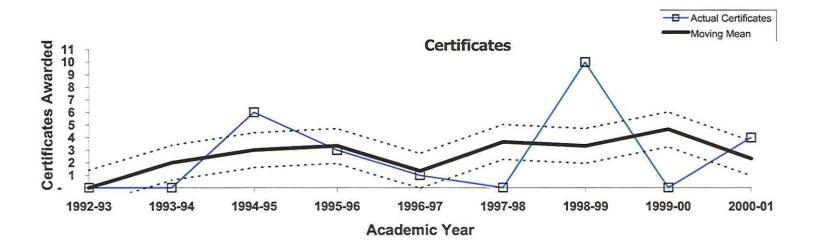
Academic Year, N = Number of Program Certificates

College-wide — Program Rate of Change

Source: OCC, Office of Institutional Research 3/3/2003

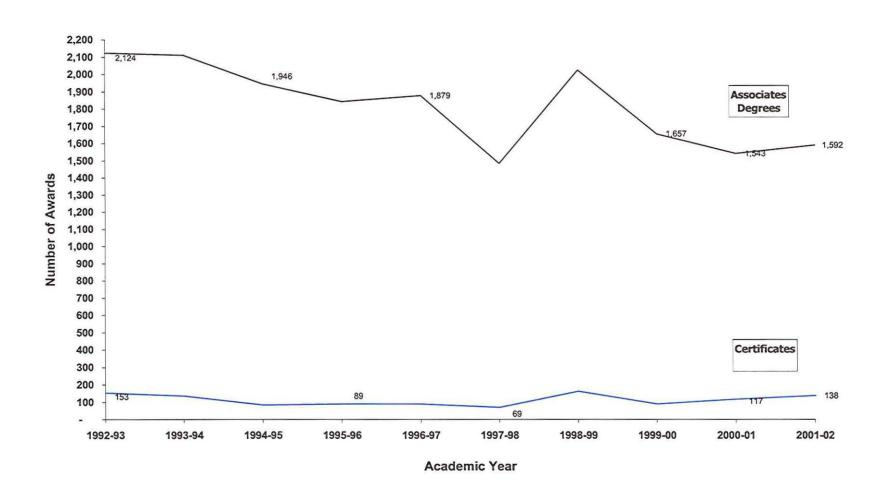
Oakland Community College Three Year Moving Mean in Annual Awards Medical Assisting 1992-93 through 2000-01





Source: OCC, Office of Institutional Research 3/3/2003

Oakland Community College Associates Degrees and Certificates Awarded College-wide 1992-93 through 2001-02





Credit Hour Trends Report Medical Assisting MDA 2001-02

Prepared by:
Oakland Community College
Office of Institutional Research
March 3, 2003

Oakland Community College Credit Hour Trends Report Medical Assisting 1992-93 through 2001-02

Each year the Office of Institutional Research prepares the Credit Hour Trends report, based on data submitted to the State of Michigan in the annual ACS-6 (Activities Classification Structure) process. This report is based on each course section's official count date (1/10th Day). The Credit Hour Trends report examines annual (July 1 - June 30) enrollment trends of OCC disciplines, based on course prefix codes.

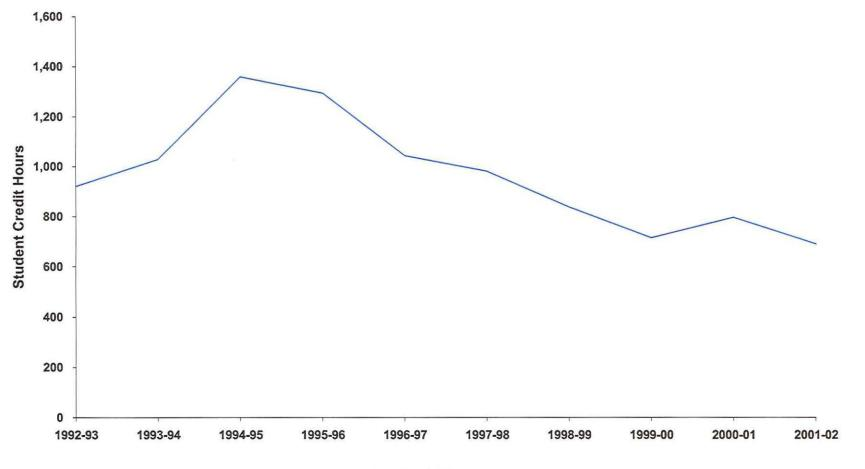
Trends over a specified period of time are illustrated by the following graphs for Medical Assisting.

- Graph depicting ten year trend in student credit hours generated by Medical Assisting
- Graphs depicting 3-year moving mean and rate of change in student credit hours for Medical Assisting.
- Ten year trend in annual credit hours generated Collegewide.

Questions regarding this report can be addressed to the Office of Institutional Research at (248) 341-2123.

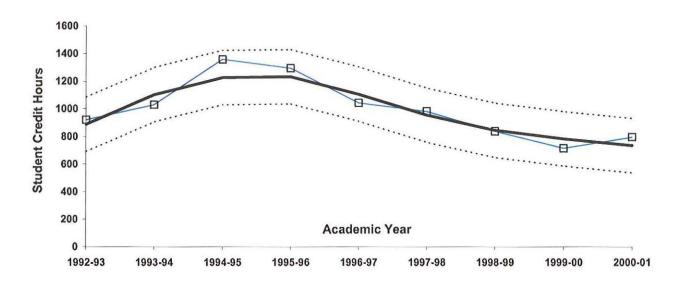
Oakland Community College Ten Year Trend in Student Credit Hours Medical Assisting 1992-93 through 2001-02

	1992-93 sch	1993-94 sch	1994-95 sch	1995-96 SCH	1996-97 SCH	1997-98 sch	1998-99 SCH	1999-00 sch	2000-01 SCH	2001-02 SCH	5-Year % Change	10-Year % Change
Medical Assisting	920	1,029	1,359	1,295	1,044	981	838	715	796	689	-29.8	-25.1
College Wide Totals	528,686	501,553	471,593	451,159	443,471	431,521	440,448	438,997	453,054	447,928	3.8	-15.3

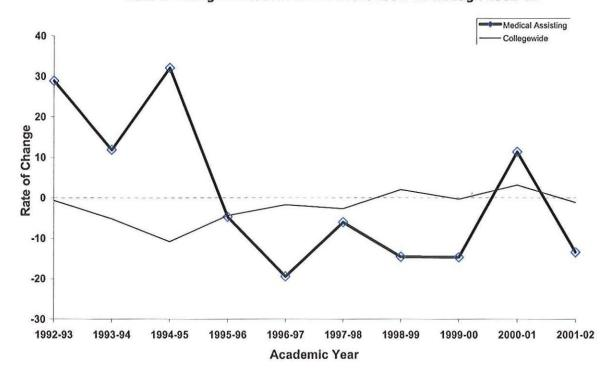


Oakland Community College 3 - Year Moving Mean Medical Assisting 1992-93 through 2000-01

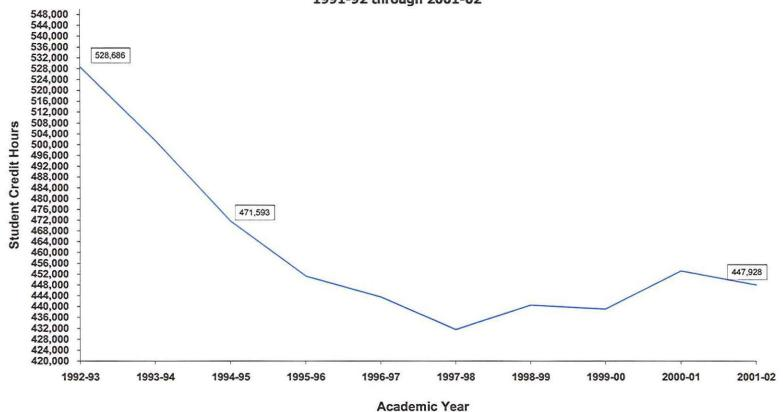




Rate of Change in Student Credit Hours 1992-93 through 2001-02



Oakland Community College Ten Year Trend in Student Credit Hours College-wide 1991-92 through 2001-02



1992-93	1993-94	1994-95	1995-96	1996-97	1997-98	1998-99	1999-00	2000-01	2001-02
528,686	501,553	471,593	451,159	443,471	431,521	440,448	438,997	453,054	447,928



Credit Hour Trends Report Medical Technology MED 2001-02

Prepared by:
Oakland Community College
Office of Institutional Research
March 3, 2003

Oakland Community College Credit Hour Trends Report Medical Technology 1992-93 through 2001-02

Each year the Office of Institutional Research prepares the Credit Hour Trends report, based on data submitted to the State of Michigan in the annual ACS-6 (Activities Classification Structure) process. This report is based on each course section's official count date (1/10th Day). The Credit Hour Trends report examines annual (July 1 - June 30) enrollment trends of OCC disciplines, based on course prefix codes.

Trends over a specified period of time are illustrated by the following graphs for Medical Technology.

- Graph depicting ten year trend in student credit hours generated by Medical Technology
- Graphs depicting 3-year moving mean and rate of change in student credit hours for Medical Technology.
- Ten year trend in annual credit hours generated Collegewide.

Questions regarding this report can be addressed to the Office of Institutional Research at (248) 341-2123.

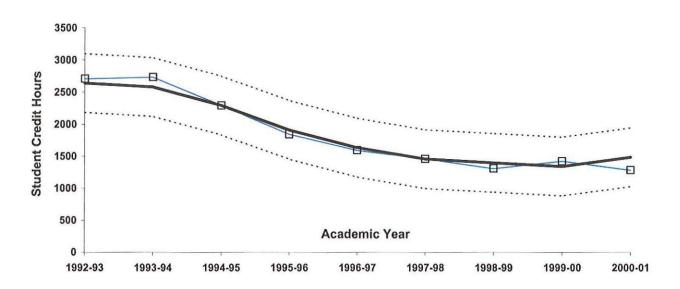
Oakland Community College Ten Year Trend in Student Credit Hours Medical Technology 1992-93 through 2001-02

	1992-93 SCH	1993-94 sch	1994-95 SCH	1995-96 sch	1996-97 SCH	1997-98 SCH	1998-99 sch	1999-00 sch	2000-01 SCH	2001-02 SCH	5-Year % Change	10-Year % Change
Medical Technology	2,709	2,736	2,295	1,845	1,593	1,461	1,311	1,422	1,284	1,749	19.7	-35.4
College Wide Totals	528,686	501,553	471,593	451,159	443,471	431,521	440,448	438,997	453,054	447,928	3.8	-15.3

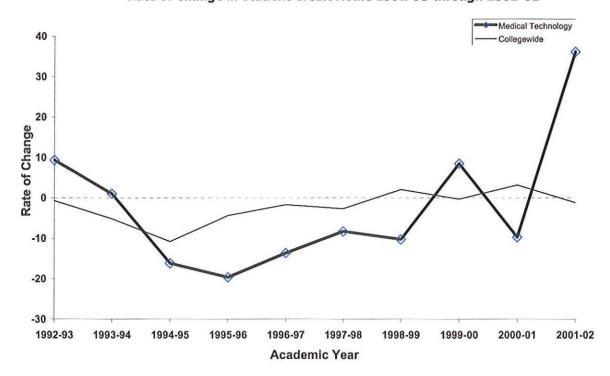


Oakland Community College 3 - Year Moving Mean Medical Technology 1992-93 through 2000-01

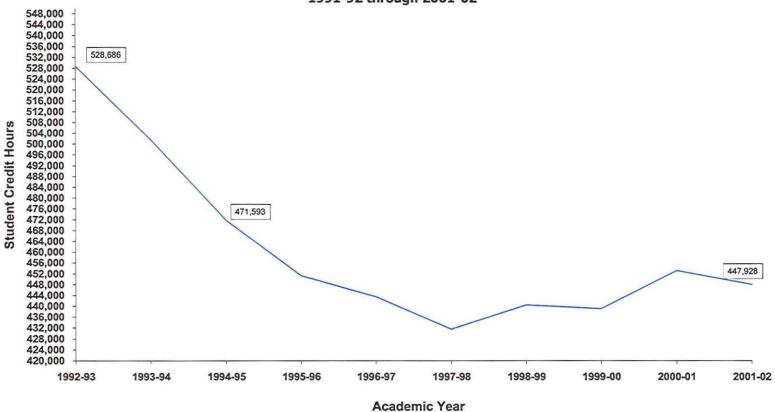




Rate of Change in Student Credit Hours 1992-93 through 2001-02



Oakland Community College Ten Year Trend in Student Credit Hours College-wide 1991-92 through 2001-02



1992-93 1993-94 1994-95 1995-96 1996-97 1997-98 1998-99 1999-00 2000-01 2001-02 528,686 501,553 471,593 451,159 443,471 431,521 440,448 438,997 453,054 447,928