## Institutional Research Report

Machine Tool Technology
Degree and Credit Hour Trends Reports
for
Curriculum Review Committee



## **TABLE OF CONTENTS**

## **Machine Tool Technology Degree Trends Report**

MTT/MAC Degree Trends Summary

MTT/MAC Ten Year Trend

MTT/MAC Rate of Change

MTT/MAC Three Year Moving Mean

Collegewide Ten Year Trend

## Machine Tool Technology Numeric Control Option Degree Trends Report

MTT/NUM Degree Trends Summary

MTT/NUM Ten Year Trend

MTT/NUM Rate of Change

MTT/NUM Three Year Moving Mean

Collegewide Ten Year Trend

## Machine Tool Technology Credit Hour Trends Report

**ATM Credit Hour Trends Summary** 

**ATM Ten Year Trend** 

**ATM Three Year Moving Mean** 

**ATM Rate of Change** 

Collegewide Ten Year Trend



# Degree Trends Report Machine Tool Technology MAC 2001-02

Prepared by:
Oakland Community College
Office of Institutional Research
February 26, 2003

## Oakland Community College Degrees Trends Report Machine Tool Technology (MAC) 1992-93 through 2001-02

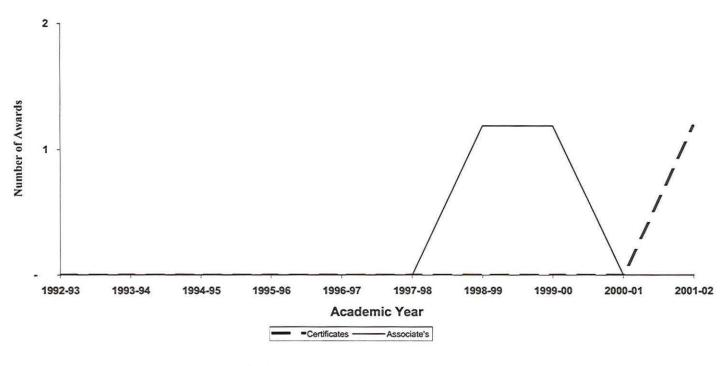
The Degree Trends Report is developed by the Office of Institutional Research based on data compiled from official college records which are submitted to the State of Michigan for IPEDS (Integrated Post-Secondary Education System) Annual Degrees Conferred Report. The Degrees Trends Report examines trends of OCC degrees, based on specific programs. The standard format offers information on certificates and associate's degrees awarded. In the event that a given program offers only a certificate or an associate's degree, information describing the other type of award will not be provided.

Trends over a specified period of time are illustrated by the following graphs for Machine Tool Technology (MAC)

- Ten year trend showing the annual awards conferred in Machine Tool Technology
- Rate of change in annual awards conferred in Machine Tool Technology
- The three year Moving Mean for annual awards conferred in Machine Tool Technology
- Ten year trend in awards conferred collegewide.

Questions regarding this report can be addressed to the Office of Institutional Research at (248) 341-2123

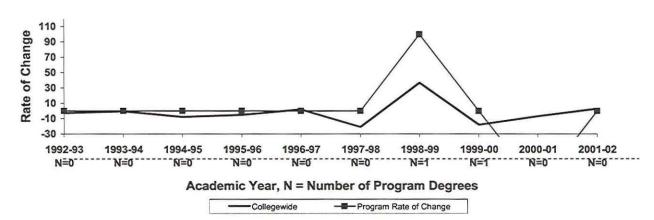
## Oakland Community College Associates Degrees and Certificates Awarded Machine Tool Technology 1992-93 through 2001-02

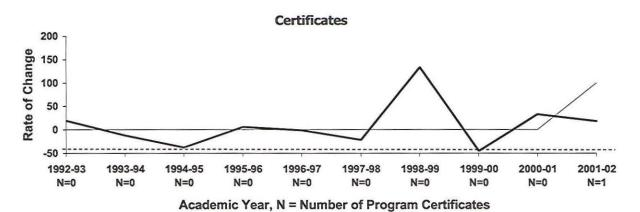


| Academic Yr. | <u>Certificates</u> | <u>Associates</u> |  |  |
|--------------|---------------------|-------------------|--|--|
| 1992-93      | 0                   | 0                 |  |  |
| 1993-94      | 0                   | 0                 |  |  |
| 1994-95      | 0                   | 0                 |  |  |
| 1995-96      | 0                   | 0                 |  |  |
| 1996-97      | 0                   | 0                 |  |  |
| 1997-98      | 0                   | 0                 |  |  |
| 1998-99      | 0                   | 1                 |  |  |
| 1999-00      | 0                   | 1                 |  |  |
| 2000-01      | 0                   | 0                 |  |  |
| 2001-02      | 1                   | 0                 |  |  |

## Oakland Community College Rate of Change in Annual Awards Machine Tool Technology 1992-93 through 2001-02

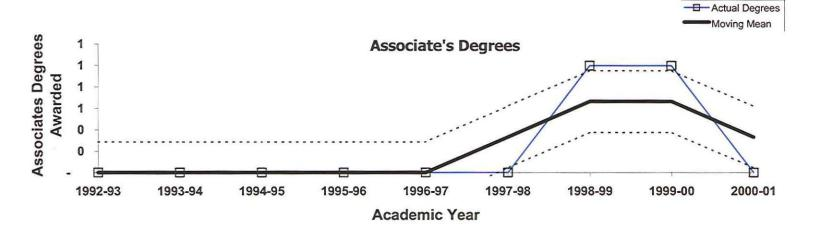
## **Associate's Degrees**

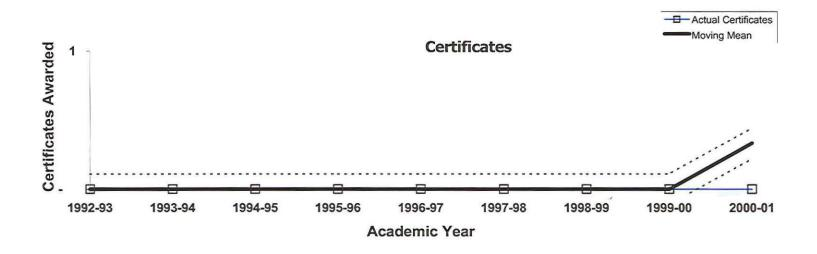




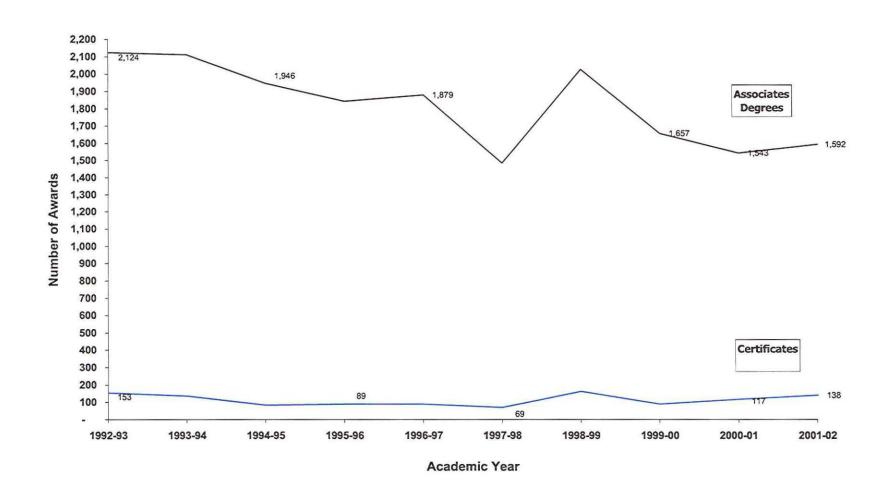
College-wide — Program Rate of Change

## Oakland Community College Three Year Moving Mean in Annual Awards Machine Tool Technology 1992-93 through 2000-01





## Oakland Community College Associates Degrees and Certificates Awarded College-wide 1992-93 through 2001-02





# Degree Trends Report Machine Tool-Numerical Control NUM 2001-02

Prepared by:
Oakland Community College
Office of Institutional Research
February 26, 2003

## Oakland Community College Degrees Trends Report Machine Tool-Numerical Control (NUM) 1992-93 through 2001-02

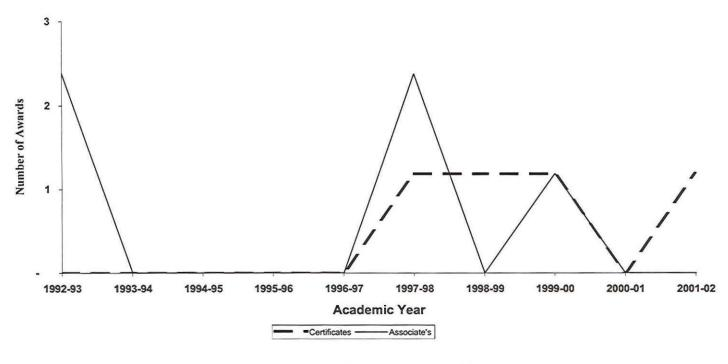
The Degree Trends Report is developed by the Office of Institutional Research based on data compiled from official college records which are submitted to the State of Michigan for IPEDS (Integrated Post-Secondary Education System) Annual Degrees Conferred Report. The Degrees Trends Report examines trends of OCC degrees, based on specific programs. The standard format offers information on certificates and associate's degrees awarded. In the event that a given program offers only a certificate or an associate's degree, information describing the other type of award will not be provided.

Trends over a specified period of time are illustrated by the following graphs for Machine Tool-Numerical Control (NUM)

- Ten year trend showing the annual awards conferred in Machine Tool-Numerical Control
- Rate of change in annual awards conferred in Machine Tool-Numerical Control
- The three year Moving Mean for annual awards conferred in Machine Tool-Numerical Control
- Ten year trend in awards conferred collegewide.

Questions regarding this report can be addressed to the Office of Institutional Research at (248) 341-2123

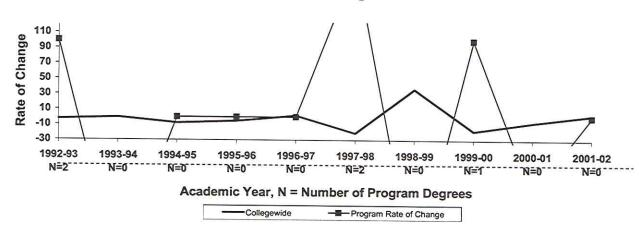
## Oakland Community College Associates Degrees and Certificates Awarded Machine Tool-Numerical Control 1992-93 through 2001-02

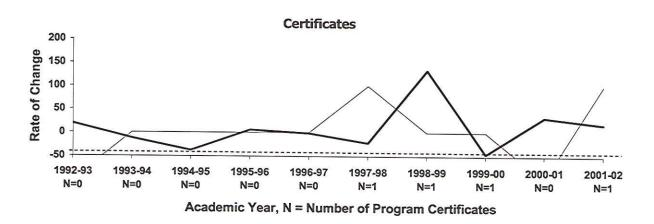


| Certificates | <u>Associates</u>               |  |  |
|--------------|---------------------------------|--|--|
| 0            | 2                               |  |  |
| 0            | 0                               |  |  |
| 0            | 0                               |  |  |
| 0            | 0                               |  |  |
| 0            | 0                               |  |  |
| 1            | 2                               |  |  |
| 1            | 0                               |  |  |
| 1            | 1                               |  |  |
| 0            | 0                               |  |  |
| 1            | 0                               |  |  |
|              | 0<br>0<br>0<br>0<br>0<br>1<br>1 |  |  |

## Oakland Community College Rate of Change in Annual Awards Machine Tool-Numerical Control 1992-93 through 2001-02

## Associate's Degrees

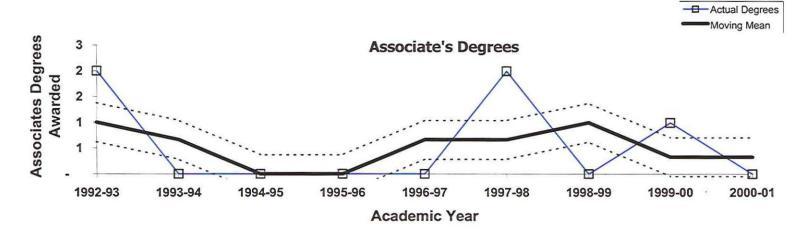


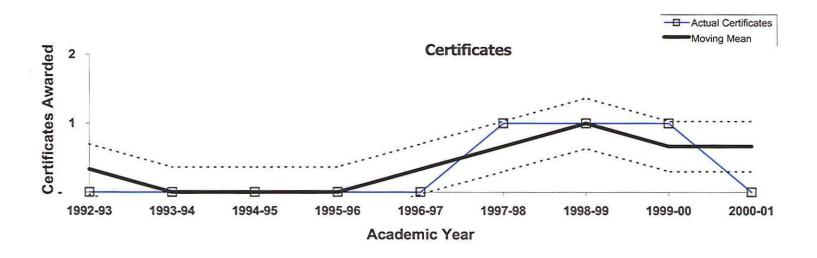


- Program Rate of Change

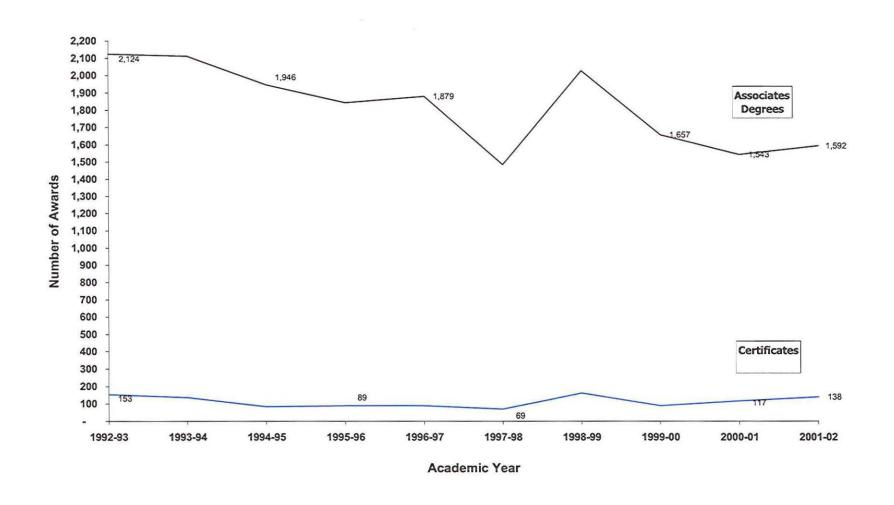
College-wide

## Oakland Community College Three Year Moving Mean in Annual Awards Machine Tool-Numerical Control 1992-93 through 2000-01





## Oakland Community College Associates Degrees and Certificates Awarded College-wide 1992-93 through 2001-02





## Credit Hour Trends Report Machine Tool Tech ATM 2001-02

Prepared by:
Oakland Community College
Office of Institutional Research
February 26, 2003

## Oakland Community College Credit Hour Trends Report Machine Tool Tech 1992-93 through 2001-02

Each year the Office of Institutional Research prepares the Credit Hour Trends report, based on data submitted to the State of Michigan in the annual ACS-6 (Activities Classification Structure) process. This report is based on each course section's official count date (1/10th Day). The Credit Hour Trends report examines annual (July 1 - June 30) enrollment trends of OCC disciplines, based on course prefix codes.

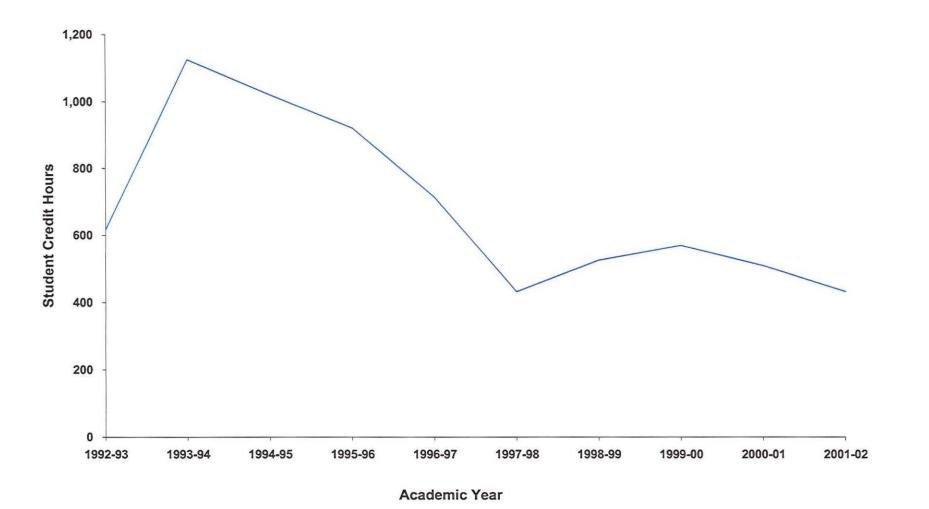
Trends over a specified period of time are illustrated by the following graphs for Machine Tool Tech.

- Graph depicting ten year trend in student credit hours generated by Machine Tool Tech
- Graphs depicting 3-year moving mean and rate of change in student credit hours for Machine Tool Tech.
- Ten year trend in annual credit hours generated Collegewide.

Questions regarding this report can be addressed to the Office of Institutional Research at (248) 341-2123.

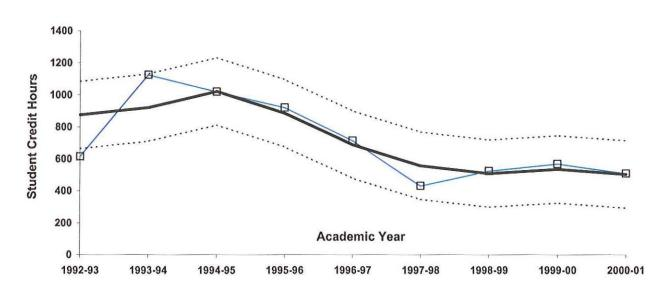
## Oakland Community College Ten Year Trend in Student Credit Hours Machine Tool Tech 1992-93 through 2001-02

|                     | 1992-93<br>SCH | 1993-94<br>SCH | 1994-95<br>sch | 1995-96<br>sch | 1996-97<br>SCH | 1997-98<br>sch | 1998-99<br>SCH | 1999-00<br>sch | 2000-01<br>SCH | 2001-02<br>SCH | 5-Year<br>% Change | 10-Year<br>% Change |
|---------------------|----------------|----------------|----------------|----------------|----------------|----------------|----------------|----------------|----------------|----------------|--------------------|---------------------|
| Machine Tool Tech   | 615            | 1,125          | 1,020          | 921            | 714            | 431            | 525            | 569            | 509            | 431            | 0.0                | -29.9               |
| College Wide Totals | 528,686        | 501,553        | 471,593        | 451,159        | 443,471        | 431,521        | 440,448        | 438,997        | 453,054        | 447,928        | 3.8                | -15.3               |

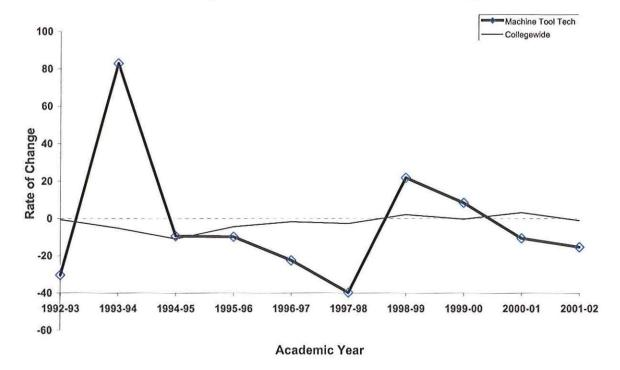


Oakland Community College 3 - Year Moving Mean Machine Tool Tech 1992-93 through 2000-01

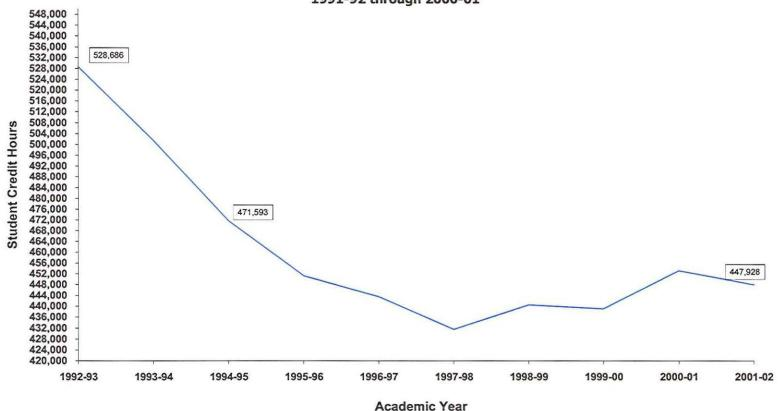




Rate of Change in Student Credit Hours 1992-93 through 2001-02



## Oakland Community College Ten Year Trend in Student Credit Hours College-wide 1991-92 through 2000-01



1994-95 1993-94 1995-96 1996-97 1997-98 1998-99 1999-00 2000-01 2001-02 501,553 471,593 451,159 443,471 431,521 440,448 438,997 453,054 447,928

1992-93

528,686