### Institutional Research Report

Gerontology
Degree and Credit Hour Trends Reports
for
Curriculum Review Committee



#### **TABLE OF CONTENTS**

#### **Gerontology Degree Trends Report**

**GRN Degree Trends Summary** 

**GRN Ten-Year Trend** 

**GRN Rate of Change** 

**GRN Three-Year Moving Mean** 

College-Wide Ten-Year Trend

#### **Gerontology Credit Hour Trends Report**

**GRN Credit Hour Trends Summary** 

**GRN Ten-Year Trend** 

**GRN Three-Year Moving Mean** 

**GRN Rate of Change** 

College-Wide Ten-Year Trend



# Degree Trends Report Gerontology GRN 2004-05

Prepared by:
Oakland Community College
Office of Institutional Research
January 25, 2006

#### Oakland Community College Degree Trends Report Gerontology (GRN) 1995-96 through 2004-05

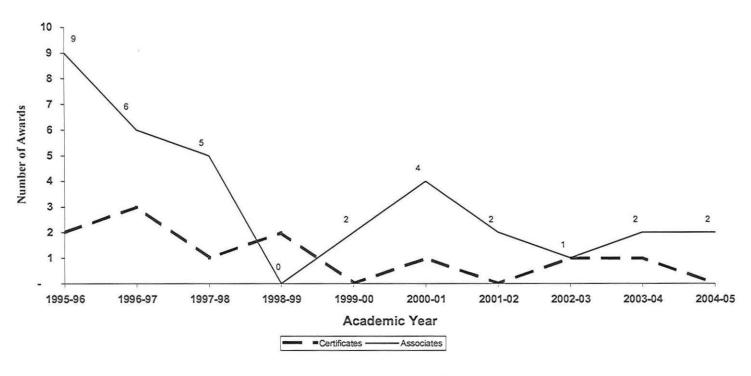
The Degree Trends Report is developed by the Office of Institutional Research based on data compiled from official college records which are submitted to the State of Michigan for the IPEDS (Integrated Post-Secondary Education System) Annual Degrees Conferred Report. The Degree Trends Report examines trends of OCC degrees, based on specific programs. The standard format offers information about certificates and associate degrees awarded. In the event that a given program offers only a certificate or an associate degree, information describing the other type of award will not be shown.

Trends over a specified period of time are illustrated by the following graphs for Gerontology (GRN)

- Ten-year trend showing the annual awards conferred in Gerontology
- Rate of change in annual awards conferred in Gerontology
- The three-year Moving Mean for annual awards conferred in Gerontology
- Ten-year trend in awards conferred collegewide.

Questions regarding this report can be forwarded to the Office of Institutional Research at (248) 341-2123.

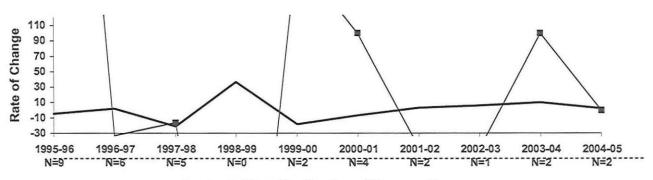
### Oakland Community College Associate Degrees and Certificates Awarded Gerontology 1995-96 through 2004-05



Academic Yr.	Certificates	<u>Associates</u>		
1995-96	2	9		
1996-97	3	6		
1997-98	1	5		
1998-99	2	0		
1999-00	0	2		
2000-01	1	4		
2001-02	0	2		
2002-03	1	1		
2003-04	1	2		
2004-05	0	2		

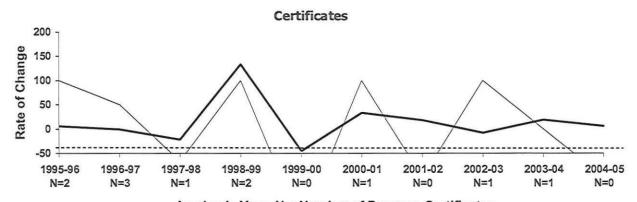
#### Oakland Community College Rate of Change in Annual Awards College-Wide 1995-96 through 2004-05

#### **Associate Degrees**



#### Academic Year, N = Number of Program Degrees



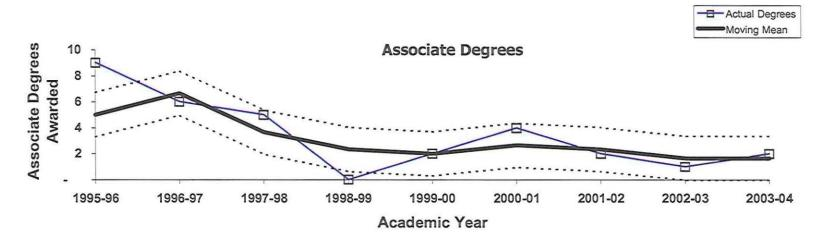


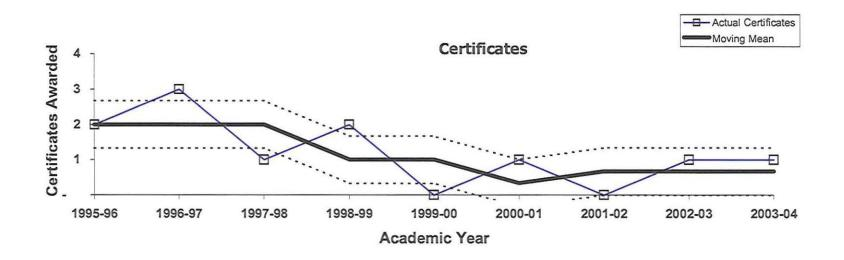
Academic Year, N = Number of Program Certificates

College-wide — Program Rate of Change

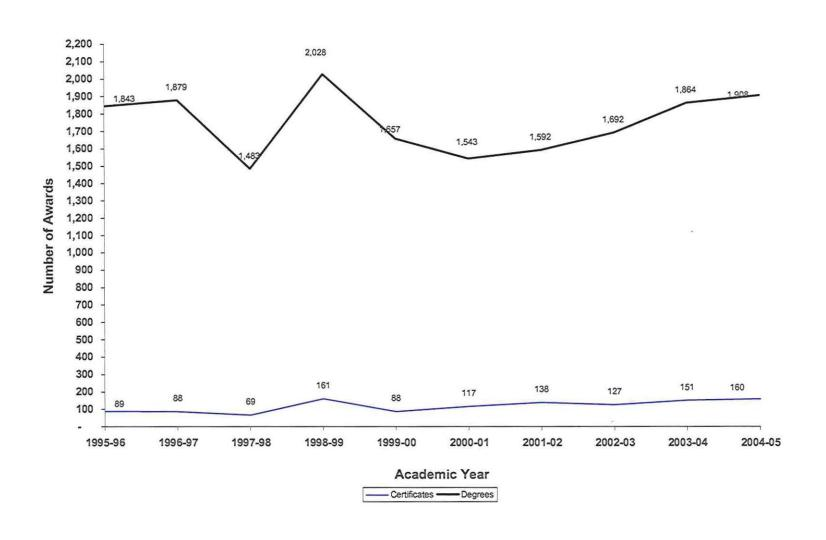
Source: OCC, Office of Institutional Research

## Oakland Community College Three Year Moving Mean in Annual Awards Gerontology 1995-96 through 2003-04





## Oakland Community College Associate Degrees and Certificates Awarded College-Wide 1995-96 through 2004-05





## Credit Hour Trends Report Gerontology GRN 2004-05

Prepared by:
Oakland Community College
Office of Institutional Research
January 25, 2006

#### Oakland Community College Credit Hour Trends Report Gerontology 1994-95 through 2004-05

Each year the Office of Institutional Research prepares the Credit Hour Trends Report, based on data submitted to the State of Michigan in the annual ACS-6 (Activities Classification Structure) process. This report is based on each course section's official count date (1/10th Day). The Credit Hour Trends Report examines annual (July 1 - June 30) enrollment trends of OCC disciplines, based on course prefix codes.

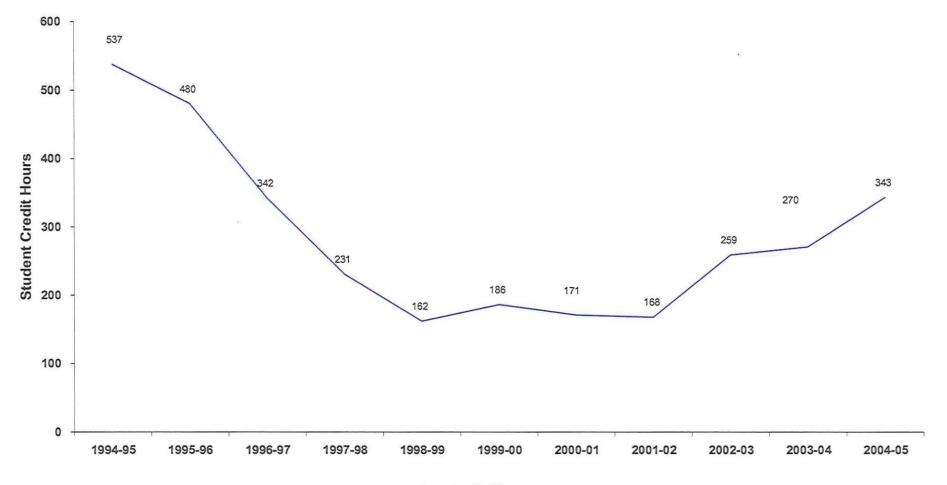
Trends over a specified period of time are illustrated by the following graphs for Gerontology.

- Graph depicting ten-year trend in student credit hours generated by Gerontology
- Graphs depicting three-year moving mean and rate of change in student credit hours for Gerontology.
- Ten-year trend in annual credit hours generated Collegewide.

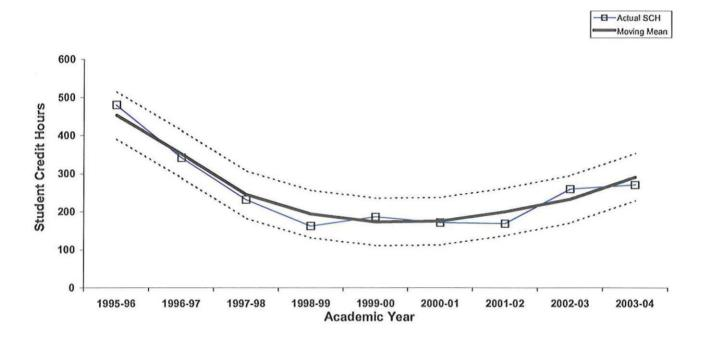
Questions regarding this report can be forwarded to the Office of Institutional Research at (248) 341-2123.

#### Oakland Community College Ten-Year Trend in Student Credit Hours Gerontology 1994-95 through 2004-05

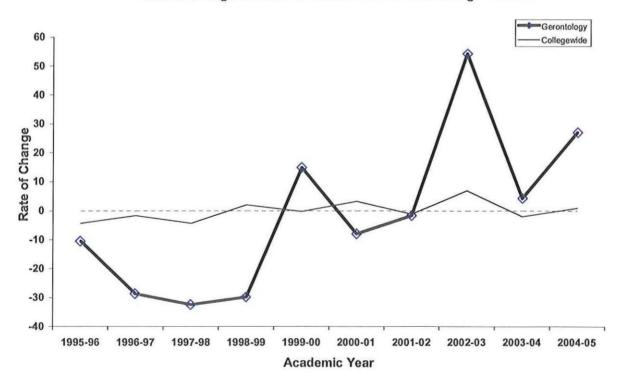
	1994-95 sch	1995-96 SCH	1996-97 SCH	1997-98 SCH	1998-99 SCH	1999-00 SCH	2000-01 SCH	2001-02 sch	2002-03 SCH	2003-04 sch	2004-05 SCH	5-Year % Change	10-Year % Change
Gerontology	537	480	342	231	162	186	171	168	259	270	343	84.4	-36.1
College Wide Totals	471,593	451,159	443,471	431,521	440,448	438,997	453,054	447,928	478,827	468,777	472,892	7.7	0.3

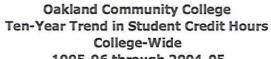


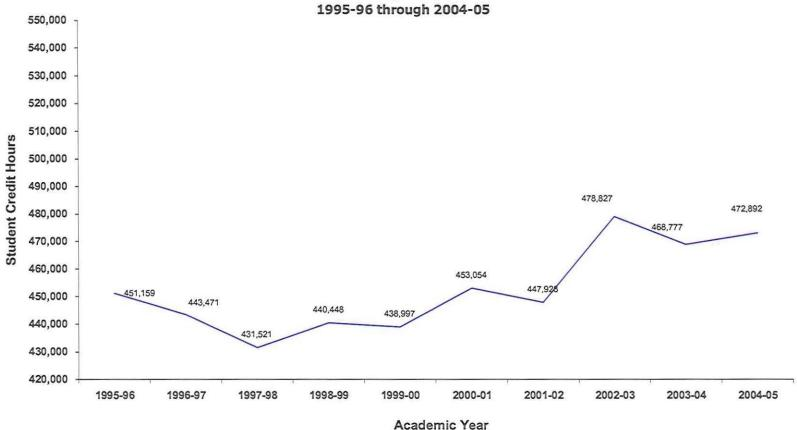
Oakland Community College Three-Year Moving Mean Gerontology 1995-96 through 2003-04



Rate of Change in Student Credit Hours 1995-96 through 2004-05







1995-96	1996-97	1997-98	1998-99	1999-00	2000-01	2001-02	2002-03	2003-04	2004-05
451,159	443,471	431,521	440,448	438,997	453,054	447,928	478,827	468,777	472,892

#### Thurston, Kristy L

From:

Thurston, Kristy L

Sent:

Thursday, January 05, 2006 3:27 PM

To: Cc: Orlowski, Martin A Showers, Nancy C

Subject:

Gerontology Degree Trends Report

Hi Marty,

As requested, here is the Gerontology Degree Trends Report. Please let me know if you have any questions. Thank you!



GRN Gerontology DT0405.pdf (41...

Kristy Thurston Oakland Community College Office of Institutional Research (248) 232-4866



# Degree Trends Report Gerontology GRN 2004-05

Prepared by:
Oakland Community College
Office of Institutional Research
January 5, 2006

#### Oakland Community College Degree Trends Report Gerontology (GRN) 1995-96 through 2004-05

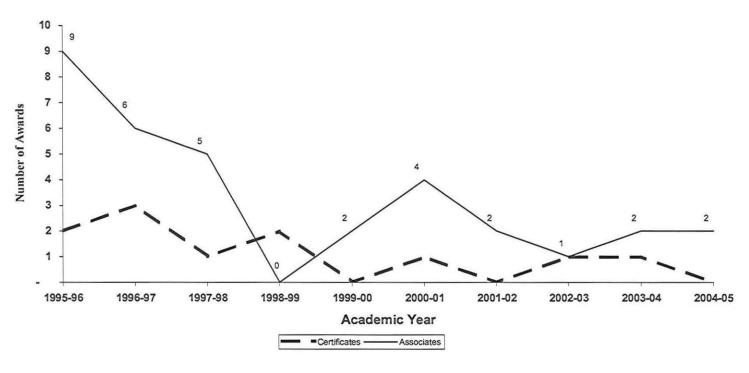
The Degree Trends Report is developed by the Office of Institutional Research based on data compiled from official college records which are submitted to the State of Michigan for the IPEDS (Integrated Post-Secondary Education System) Annual Degrees Conferred Report. The Degree Trends Report examines trends of OCC degrees, based on specific programs. The standard format offers information about certificates and associate degrees awarded. In the event that a given program offers only a certificate or an associate degree, information describing the other type of award will not be shown.

Trends over a specified period of time are illustrated by the following graphs for Gerontology (GRN)

- Ten-year trend showing the annual awards conferred in Gerontology
- Rate of change in annual awards conferred in Gerontology
- The three-year Moving Mean for annual awards conferred in Gerontology
- Ten-year trend in awards conferred collegewide.

Questions regarding this report can be forwarded to the Office of Institutional Research at (248) 341-2123.

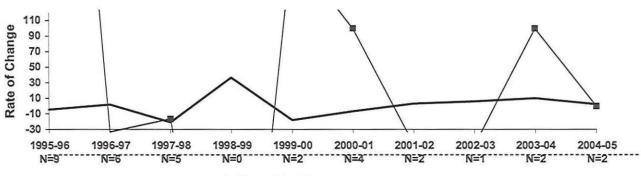
#### Oakland Community College Associate Degrees and Certificates Awarded Gerontology 1995-96 through 2004-05



Academic Yr.	Certificates	<u>Associates</u>		
1995-96	2	9		
1996-97	3	6		
1997-98	1	5		
1998-99	2	0		
1999-00	0	2		
2000-01	1	4		
2001-02	0	2		
2002-03	1	1		
2003-04	1	2		
2004-05	0	2		

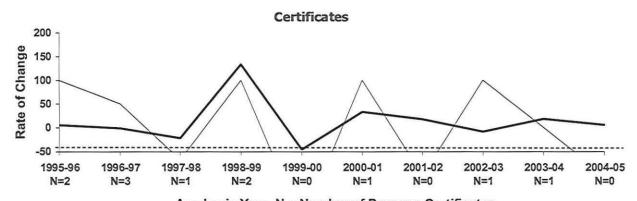
#### Oakland Community College Rate of Change in Annual Awards College-Wide 1995-96 through 2004-05

#### Associate Degrees



#### Academic Year, N = Number of Program Degrees



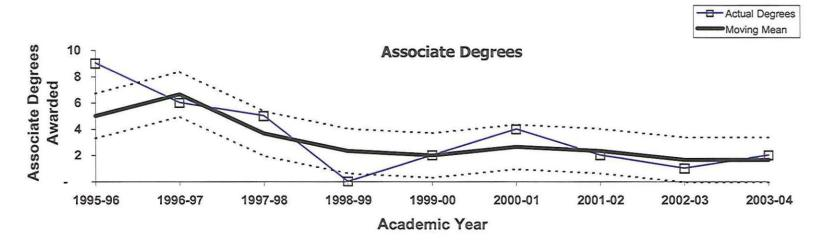


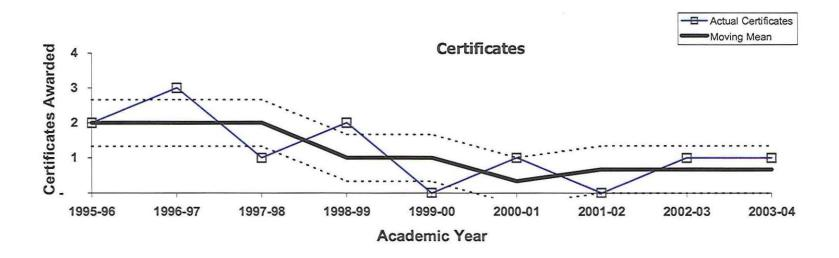
Academic Year, N = Number of Program Certificates

College-wide — Program Rate of Change

Source: OCC, Office of Institutional Research

## Oakland Community College Three Year Moving Mean in Annual Awards Gerontology 1995-96 through 2003-04





## Oakland Community College Associate Degrees and Certificates Awarded College-Wide 1995-96 through 2004-05

