## Institutional Research Report

Fire Fighter Technology
Degree and Credit Hour Trends Reports
for
Curriculum Review Committee



#### **TABLE OF CONTENTS**

#### Fire Fighter Technology Degree Trends Report

**FFT Degree Trends Summary** 

FFT Ten-Year Trend

**FFT Rate of Change** 

FFT Three-Year Moving Mean

College-Wide Ten-Year Trend

#### Fire Fighter Technology Credit Hour Trends Report

**FFT Credit Hour Trends Summary** 

FFT Ten-Year Trend

FFT Three-Year Moving Mean

FFT Rate of Change

College-Wide Ten-Year Trend



# Degree Trends Report Fire Fighter Tech. FFT 2004-05

Prepared by:
Oakland Community College
Office of Institutional Research
January 19, 2006

#### Oakland Community College Degree Trends Report Fire Fighter Tech. (FFT) 1995-96 through 2004-05

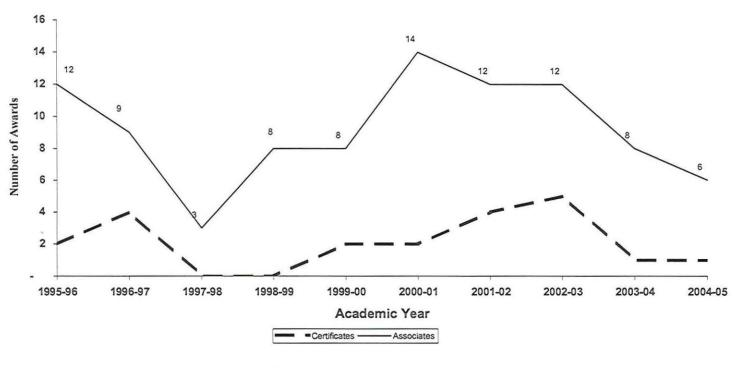
The Degree Trends Report is developed by the Office of Institutional Research based on data compiled from official college records which are submitted to the State of Michigan for the IPEDS (Integrated Post-Secondary Education System) Annual Degrees Conferred Report. The Degree Trends Report examines trends of OCC degrees, based on specific programs. The standard format offers information about certificates and associate degrees awarded. In the event that a given program offers only a certificate or an associate degree, information describing the other type of award will not be shown.

Trends over a specified period of time are illustrated by the following graphs for Fire Fighter Tech. (FFT)

- Ten-year trend showing the annual awards conferred in Fire Fighter Tech.
- Rate of change in annual awards conferred in Fire Fighter Tech.
- The three-year Moving Mean for annual awards conferred in Fire Fighter Tech.
- Ten-year trend in awards conferred collegewide.

Questions regarding this report can be forwarded to the Office of Institutional Research at (248) 341-2123.

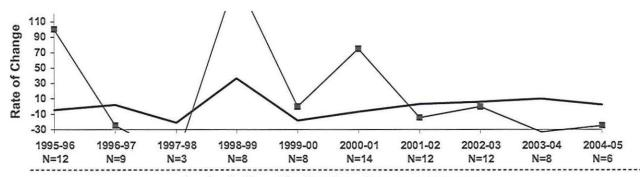
## Oakland Community College Associate Degrees and Certificates Awarded Fire Fighter Tech. 1995-96 through 2004-05



Academic Yr.	Certificates	<u>Associates</u>
1995-96	2	12
1996-97	4	9
1997-98	0	3
1998-99	0	8
1999-00	2	8
2000-01	2	14
2001-02	4	12
2002-03	5	12
2003-04	1	8
2004-05	1	6

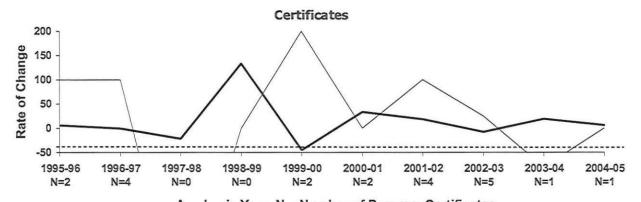
#### Oakland Community College Rate of Change in Annual Awards College-Wide 1995-96 through 2004-05

#### **Associate Degrees**



#### Academic Year, N = Number of Program Degrees

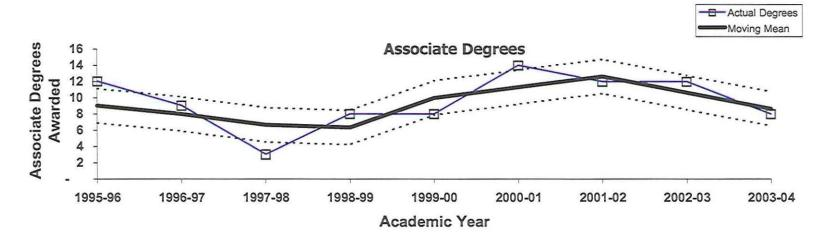


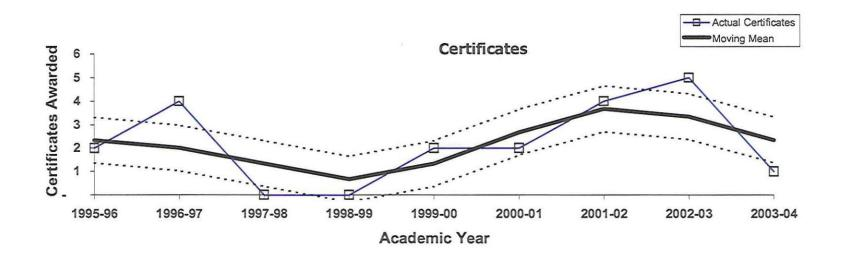


Academic Year, N = Number of Program Certificates

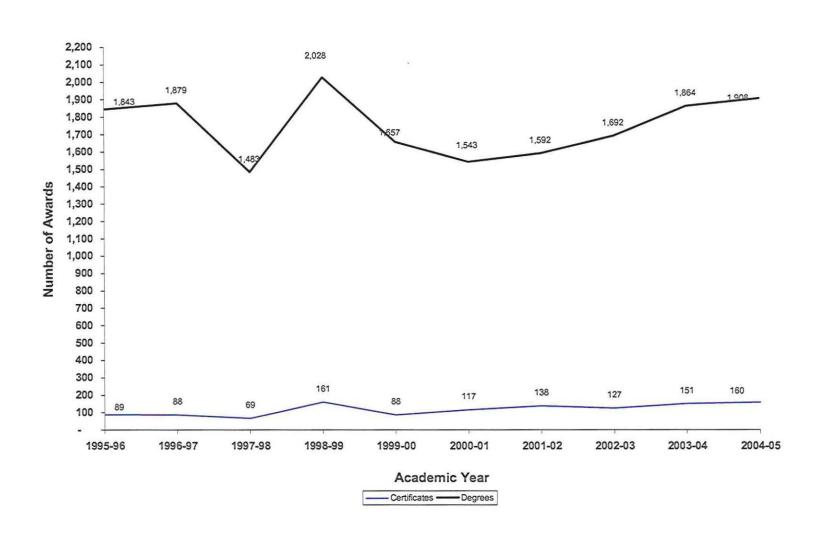
College-wide — Program Rate of Change

## Oakland Community College Three Year Moving Mean in Annual Awards Fire Fighter Tech. 1995-96 through 2003-04





# Oakland Community College Associate Degrees and Certificates Awarded College-Wide 1995-96 through 2004-05





### Credit Hour Trends Report Fire Fighter Technology FFT 2004-05

Prepared by:
Oakland Community College
Office of Institutional Research
January 19, 2006

#### Oakland Community College Credit Hour Trends Report Fire Fighter Technology 1994-95 through 2004-05

Each year the Office of Institutional Research prepares the Credit Hour Trends Report, based on data submitted to the State of Michigan in the annual ACS-6 (Activities Classification Structure) process. This report is based on each course section's official count date (1/10th Day). The Credit Hour Trends Report examines annual (July 1 - June 30) enrollment trends of OCC disciplines, based on course prefix codes.

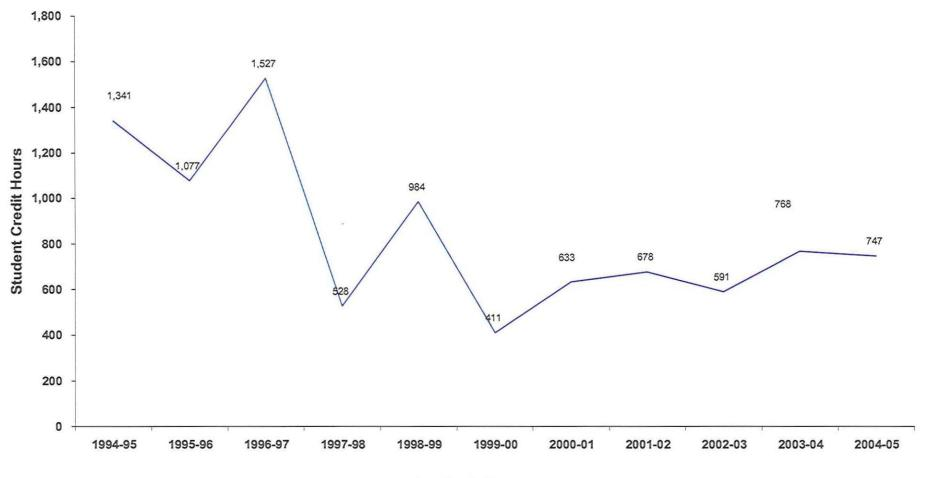
Trends over a specified period of time are illustrated by the following graphs for Fire Fighter Technology.

- Graph depicting ten-year trend in student credit hours generated by Fire Fighter Technology
- Graphs depicting three-year moving mean and rate of change in student credit hours for Fire Fighter Technology.
- Ten-year trend in annual credit hours generated Collegewide.

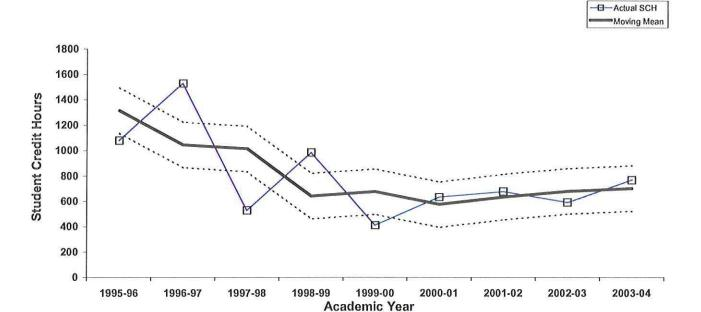
Questions regarding this report can be forwarded to the Office of Institutional Research at (248) 341-2123.

#### Oakland Community College Ten-Year Trend in Student Credit Hours Fire Fighter Technology 1994-95 through 2004-05

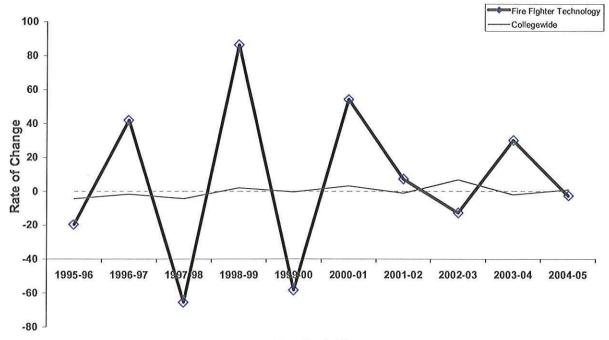
	1994-95 sch	1995-96 SCH	1996-97 SCH	1997-98 SCH	1998-99 SCH	1999-00 SCH	2000-01 SCH	2001-02 sch	2002-03 sch	2003-04 sch	2004-05 SCH	5-Year % Change	10-Year % Change
Fire Fighter Technology	1,341	1,077	1,527	528	984	411	633	678	591	768	747	81.8	-44.3
College Wide Totals	471,593	451,159	443,471	431,521	440,448	438,997	453,054	447,928	478,827	468,777	472,892	7.7	0.3



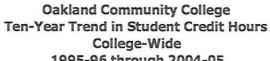
Oakland Community College Three-Year Moving Mean Fire Fighter Technology 1995-96 through 2003-04

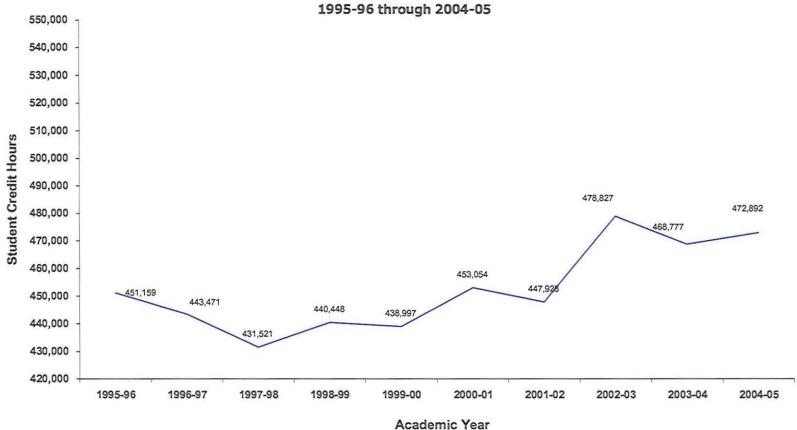


Rate of Change in Student Credit Hours 1995-96 through 2004-05



**Academic Year** 





1995-96	1996-97	1997-98	1998-99	1999-00	2000-01	2001-02	2002-03	2003-04	2004-05
451,159	443,471	431,521	440,448	438,997	453,054	447,928	478,827	468,777	472,892