

Degree and Credit Hour Trends Report Worksheet

| Requestor: | Curriculum to be Reviewed: Ceramic Technology. | Due: 6/30/03 |
|----------------|--|--------------|
| Coordinator: | 60 | |
| Ildiko, Thomas | | |

| CER. ARS | 1 | | | | |
|----------|--------------|-------|-------|-------|-------|
| ALT | \checkmark | | | | |
| CER | | | | | |
| | | | | | |
| | | | | | |
| | | | | | |
| | AET | ART V | ART V | ART V | ART V |

| Intro Section: | Program Title Report for CRC | 100% |
|---------------------------|--|------|
| | Program Prefix Table of Contents | 100% |
| Degree Trends Section: | | 100% |
| | Program Prefix Degree Trends Summary | 100% |
| | Program Prefix Ten Year Trend | 100% |
| | Program Prefix_Rate of Change | 100% |
| | Program Prefix Three Year Moving Mean | 100% |
| | College-wide Ten Year Trend | 100% |
| Credit Hour Trends | | |
| Section: | Course Title Credit Hour Trends Report | 100% |
| | Course Code Credit Hour Trends Summary | 100% |
| | Course Code Ten Year Trend | 100% |
| | Course Code Three Year Moving Mean | 158% |
| | Course Code Rate of Change | 158% |
| | College-wide Ten Year Trend | 100% |

Foster, Gail

| From: | Showers, Nancy |
|----------|--|
| Sent: | Friday, May 23, 2003 2:30 PM |
| To: | Foster, Gail; Brennan, Eileen |
| Subject: | FW: 2003-04 Curriculum Review Committee Schedule |

This is Dr. Bob's response re: CRC schedule for 2003-04.

-----Original Message-----

| From: | Powell, Robert |
|----------|--|
| Sent: | Friday, May 23, 2003 2:22 PM |
| To: | Showers, Nancy |
| Subject: | RE: 2003-04 Curriculum Review Committee Schedule |

Dear Nancy,

Along with the CER technology this Fall, ECD (Early Childhood Development) has been confirmed by professor Shelly Moss-Brooks. That is all to date.

DRBOB

 -----Original Message----

 From:
 Showers, Nancy

 Sent:
 Friday, May 23, 2003 11:39 AM

 To:
 Powell, Robert

 Subject:
 2003-04 Curriculum Review Committee Schedule

Hello, Dr. Bob. I believe I have introduced myself via e-mail and met you at a recent meeting of the Credit versus Non-Credit committee.

I am wondering if a schedule of the 2003-04 CRC programs for review is available. We have been in contact with Ildiko Thomas about the Ceramic Technology review for Fall and am wondering if there are other program reviews scheduled for which we can prepare the data.

I look forward to working with you.

Nancy Showers Director OCC's Office of Institutional Research (248) 341-2141 (248) 232-4860

Institutional Research Report

Ceramic Technology Degree and Credit Hour Trends Reports for Curriculum Review Committee



OAKLAND COMMUNITY COLLEGE

TABLE OF CONTENTS

Ceramic Technology Degree Trends Report

- **CER Degree Trends Summary**
- **CER Ten Year Trend**
- **CER Rate of Change**
- **CER Three Year Moving Mean**
- College-wide Ten Year Trend

Art Credit Hour Trends Report

- **ART Credit Hour Trends Summary**
- ART Ten Year Trend
- **ART Three Year Moving Mean**
- ART Rate of Change
- College-wide Ten Year Trend

Ceramic Technology Credit Hour Trends Report

CER Credit Hour Trends Summary CER Ten Year Trend CER Three Year Moving Mean CER Rate of Change College-wide Ten Year Trend



OAKLAND COMMUNITY COLLEGE

Degree Trends Report Ceramic Technology CER 2001-02

Prepared by: Oakland Community College Office of Institutional Research June 17, 2003

Oakland Community College Degrees Trends Report Ceramic Technology (CER) 1992-93 through 2001-02

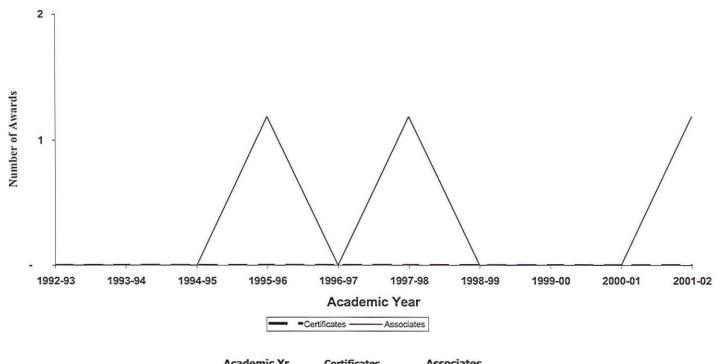
The Degree Trends Report is developed by the Office of Institutional Research based on data compiled from official college records which are submitted to the State of Michigan for IPEDS (Integrated Post-Secondary Education System) Annual Degrees Conferred Report. The Degrees Trends Report examines trends of OCC degrees, based on specific programs. The standard format offers information on certificates and associate degrees awarded. In the event that a given program offers only a certificate or an associate degree, information describing the other type of award will not be provided.

Trends over a specified period of time are illustrated by the following graphs for Ceramic Technology (CER)

- Ten year trend showing the annual awards conferred in Ceramic Technology
- Rate of change in annual awards conferred in Ceramic Technology
- The three year Moving Mean for annual awards conferred in Ceramic Technology
- Ten year trend in awards conferred collegewide.

Questions regarding this report can be addressed to the Office of Institutional Research at (248) 341-2123

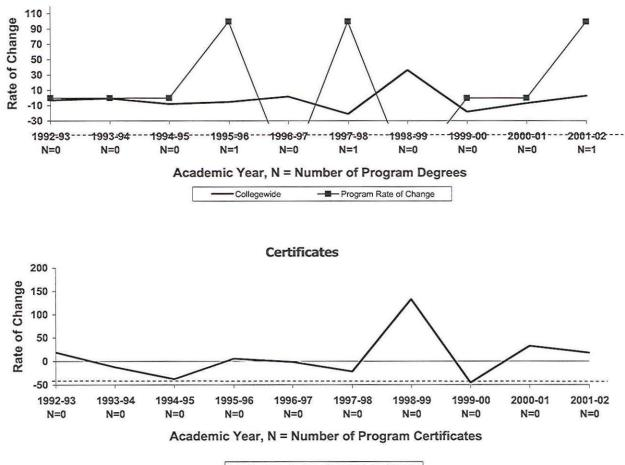
Oakland Community College Associate Degrees and Certificates Awarded Ceramic Technology 1992-93 through 2001-02



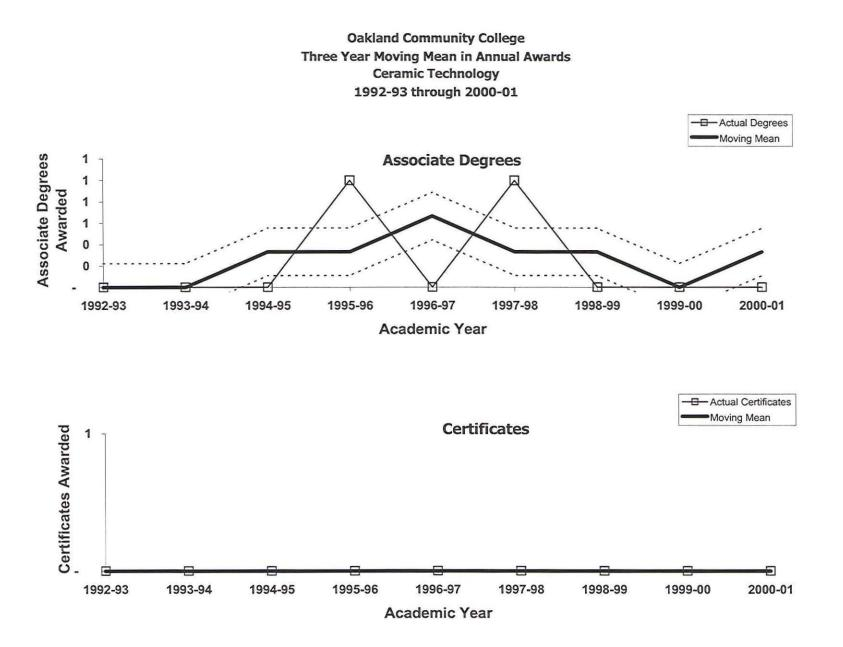
| Academic Yr. | Certificates | Associates |
|--------------|--------------|------------|
| 1992-93 | 0 | 0 |
| 1993-94 | 0 | 0 |
| 1994-95 | 0 | 0 |
| 1995-96 | 0 | 1 |
| 1996-97 | 0 | 0 |
| 1997-98 | 0 | 1 |
| 1998-99 | 0 | 0 |
| 1999-00 | 0 | 0 |
| 2000-01 | 0 | 0 |
| 2001-02 | 0 | 1 |

Oakland Community College Rate of Change in Annual Awards College-wide 1992-93 through 2001-02

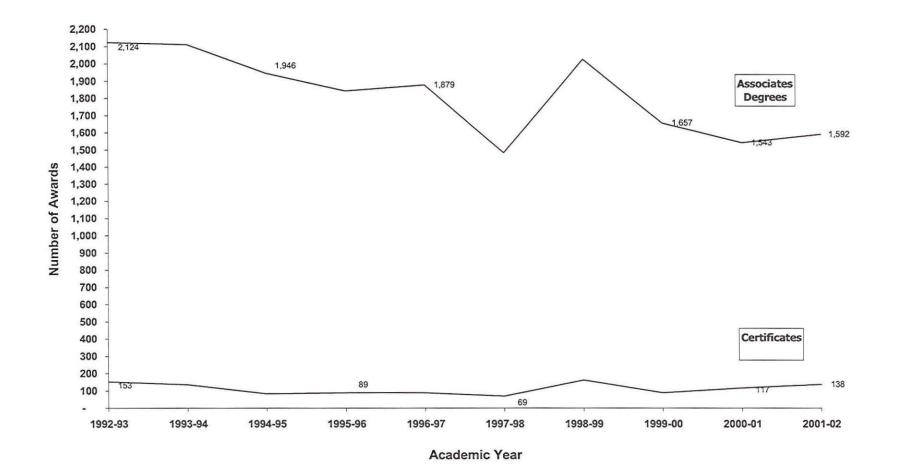
Associate Degrees



College-wide — Program Rate of Change



Oakland Community College Associate Degrees and Certificates Awarded College-wide 1992-93 through 2001-02





OAKLAND COMMUNITY COLLEGE

Credit Hour Trends Report Art ART 2001-02

Prepared by: Oakland Community College Office of Institutional Research June 17, 2003

Oakland Community College Credit Hour Trends Report Art 1992-93 through 2001-02

Each year the Office of Institutional Research prepares the Credit Hour Trends report, based on data submitted to the State of Michigan in the annual ACS-6 (Activities Classification Structure) process. This report is based on each course section's official count date (1/10th Day). The Credit Hour Trends report examines annual (July 1 - June 30) enrollment trends of OCC disciplines, based on course prefix codes.

Trends over a specified period of time are illustrated by the following graphs for Art.

Graph depicting ten year trend in student credit hours generated by Art

- Graphs depicting 3-year moving mean and rate of change in student credit hours for Art.
- Ten year trend in annual credit hours generated Collegewide.

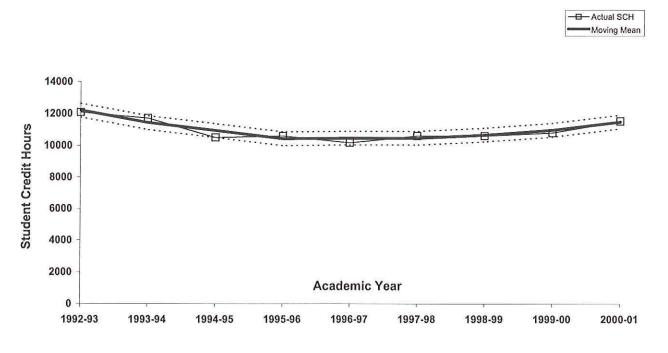
Questions regarding this report can be addressed to the Office of Institutional Research at (248) 341-2123.

Oakland Community College Ten Year Trend in Student Credit Hours Art 1992-93 through 2001-02

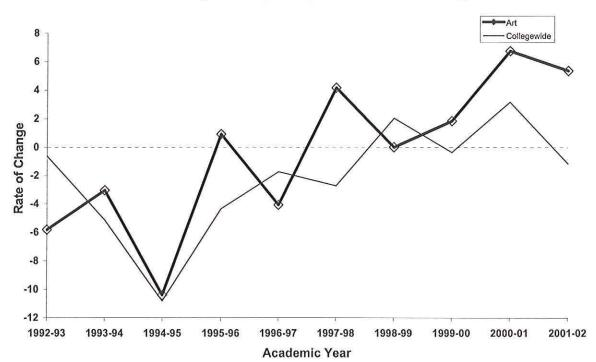
| | SCH | 1993-94 SCH | 1994-95 SCH | 1995-96 SCH | 1996-97 SCH | 1997-98 SCH | 1998-99 SCH | 1999-00 SCH | 2000-01 SCH | 2001-02 SCH | 5-Year % Change | 10-Yea % Chang |
|----------------------------------|-------------------|-------------------|-------------------|-------------------|-------------------|-------------------|-------------------|-------------------|-------------------|-------------------|--------------------|-------------------|
| : Ilege Wide Totals | 12,078 528,686 | 11,712 501,553 | 10,497 471,593 | 10,596 451,159 | 10,167 443,471 | 10,593 431,521 | 10,596 440,448 | 10,794 438,997 | 11,526 453,054 | 12,147 447,928 | 14.7 3.8 | 0.6 -15.3 |
| | 020,000 | 501,000 | 17 27000 | .02/200 | | 102/022 | | | 100,001 | 117,520 | 5.0 | 10.0 |
| 12,500 | | | | | | | | | | | | |
| 12,000 - | | | | | | | | | | | | |
| 11,500 - S | | ` | | | | | | | | | | |
| Student Credit Hours 10,500 - | | | | | | | | | | / | | |
| O 10,500 - | | 1 | | | | | * | | | | | |
| ගි 10,000 - | | | | | \sim | | | | | | | |
| 9,500 - | | | | | | | | | | | | |
| | | | | | | | | | | | | |

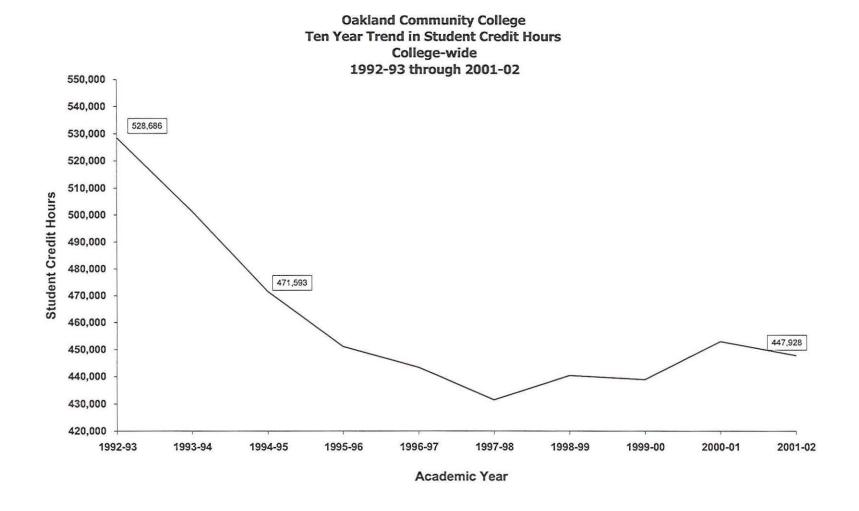
Academic Year

Oakland Community College 3 - Year Moving Mean Art 1992-93 through 2000-01



Rate of Change in Student Credit Hours 1992-93 through 2001-02





| 1992-93 | 1993-94 | 1994-95 | 1995-96 | 1996-97 | 1997-98 | 1998-99 | 1999-00 | 2000-01 | 2001-02 |
|---------|---------|---------|---------|---------|---------|---------|---------|---------|---------|
| 528,686 | 501,553 | 471,593 | 451,159 | 443,471 | 431,521 | 440,448 | 438,997 | 453,054 | 447,928 |



OAKLAND COMMUNITY COLLEGE

Credit Hour Trends Report Ceramics CER 2001-02

Prepared by: Oakland Community College Office of Institutional Research June 17, 2003

Oakland Community College Credit Hour Trends Report Ceramics 1992-93 through 2001-02

Each year the Office of Institutional Research prepares the Credit Hour Trends report, based on data submitted to the State of Michigan in the annual ACS-6 (Activities Classification Structure) process. This report is based on each course section's official count date (1/10th Day). The Credit Hour Trends report examines annual (July 1 - June 30) enrollment trends of OCC disciplines, based on course prefix codes.

Trends over a specified period of time are illustrated by the following graphs for Ceramics.

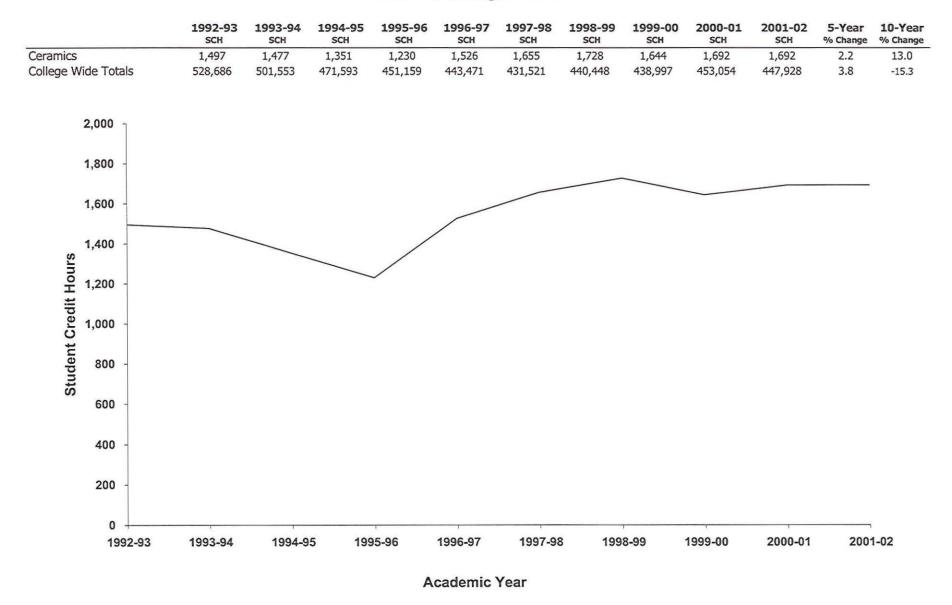
0

Graph depicting ten year trend in student credit hours generated by Ceramics

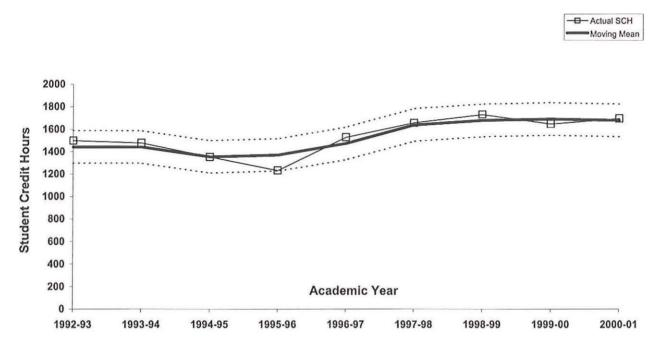
- Graphs depicting 3-year moving mean and rate of change in student credit hours for Ceramics.
- Ten year trend in annual credit hours generated Collegewide.

Questions regarding this report can be addressed to the Office of Institutional Research at (248) 341-2123.

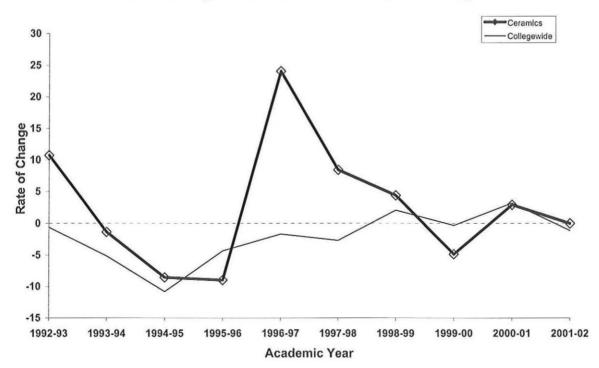
Oakland Community College Ten Year Trend in Student Credit Hours Ceramics 1992-93 through 2001-02

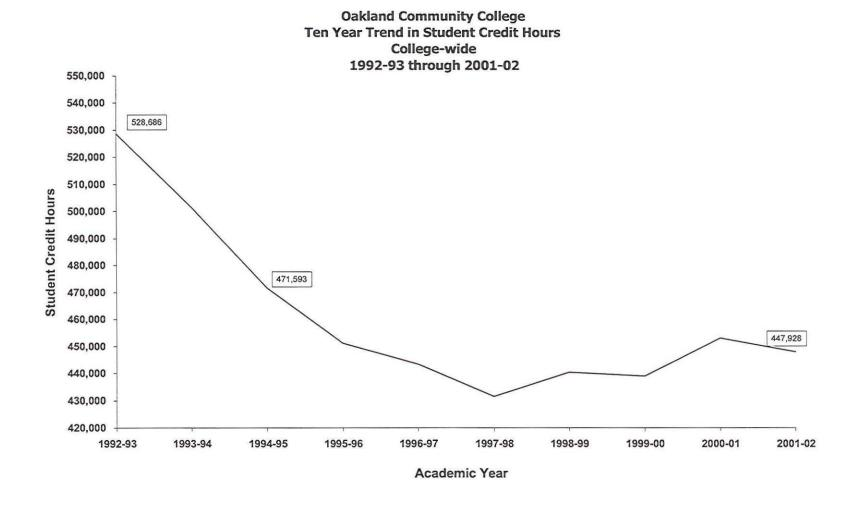


Oakland Community College 3 - Year Moving Mean Ceramics 1992-93 through 2000-01



Rate of Change in Student Credit Hours 1992-93 through 2001-02





| 1992-93 | 1993-94 | 1994-95 | 1995-96 | 1996-97 | 1997-98 | 1998-99 | 1999-00 | 2000-01 | 2001-02 |
|---------|---------|---------|---------|---------|---------|---------|---------|---------|---------|
| 528,686 | 501,553 | 471,593 | 451,159 | 443,471 | 431,521 | 440,448 | 438,997 | 453,054 | 447,928 |