

Degree and Credit Hour Trends Report Worksheet

Requestor: Marty Orlows Ki	Curriculum to be Reviewed: Sign Language Studies	Due: 8/6/64			
Coordinator:	3. 3	No Piccoon			
D (1 1 1 1 1 1 1 1 1 1 1 1 1 1 1 1 1 1 1	F. II				
Report to consist of the	following:	figures to act to at the fo			
Degree Prefixes:		Oegree Frol ¹ cis			
		L1 =			
Course Codes:	SLS	Course Code			
		λ.			
F					
	3 19 2				
Bookmarks:		Bookmarks			
Bookmarks.		22 x 200 x 60 x 60 x 60 x 60 x 60 x 60 x			
Intro Section:	Program Title Report for CRC	100%			
	100%				
	16 TU B T 1 B	14000			
Degree Trends Section:	Program Title Degree Trends Report	100%			
Section.	Program Prefix Degree Trends Summary	100%			
	Program Prefix_Ten-Year Trend	100%			
	Program Prefix Rate of Change Program Prefix Three-Year Moving Mean				
3386-3					
	College-Wide Ten-Year Trend	100%			
Credit Hour Trends	The control of the co	1.61			
Section:	Course Title Credit Hour Trends Report	100%			
	Course Code Credit Hour Trends Summary	100%			
	Course Code Ten-Year Trend	100%			
	Course Code Three-Year Moving Mean	158%			
	Course Code Rate of Change	158%			
	College-Wide Ten-Year Trend	100%			



Credit Hour Trends Report Sign Language Studies SLS 2002-03

Prepared by:
Oakland Community College
Office of Institutional Research
August 6, 2004

Oakland Community College Credit Hour Trends Report Sign Language Studies 1993-94 through 2002-03

Each year the Office of Institutional Research prepares the Credit Hour Trends Report, based on data submitted to the State of Michigan in the annual ACS-6 (Activities Classification Structure) process. This report is based on each course section's official count date (1/10th Day). The Credit Hour Trends Report examines annual (July 1 - June 30) enrollment trends of OCC disciplines, based on course prefix codes.

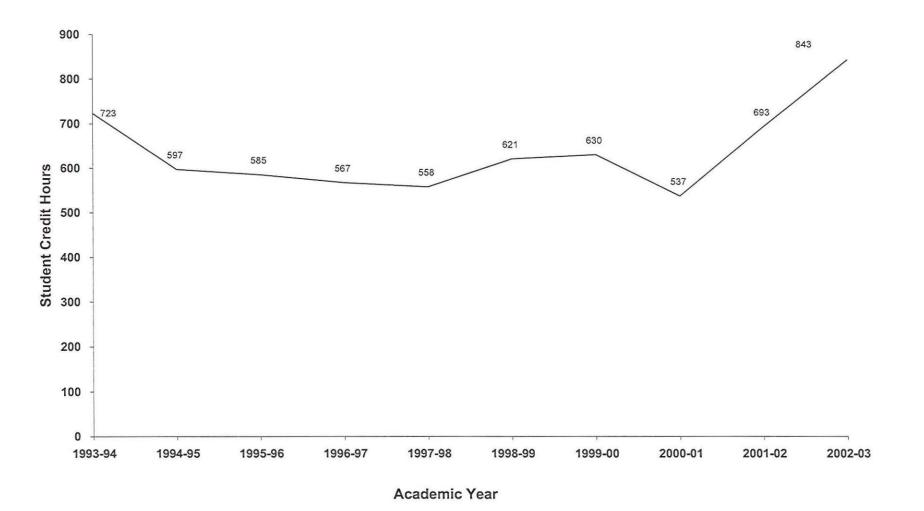
Trends over a specified period of time are illustrated by the following graphs for Sign Language Studies.

- Graph depicting ten-year trend in student credit hours generated by Sign Language Studies
- Graphs depicting three-year moving mean and rate of change in student credit hours for Sign Language Studies.
- Ten-year trend in annual credit hours generated Collegewide.

Questions regarding this report can be forwarded to the Office of Institutional Research at (248) 341-2123.

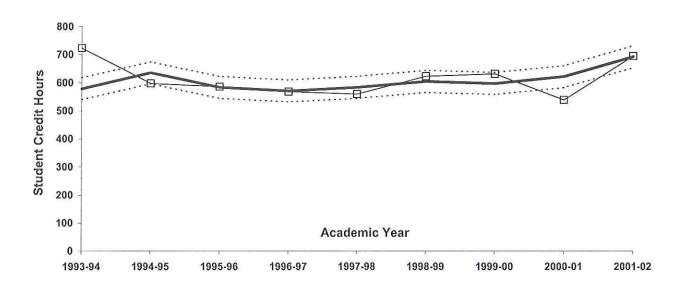
Oakland Community College Ten-Year Trend in Student Credit Hours Sign Language Studies 1993-94 through 2002-03

	1993-94 SCH	1994-95 sch	1995-96 sch	1996-97 sch	1997-98 SCH	1998-99 sch	1999-00 SCH	2000-01 SCH	2001-02 sch	2002-03 SCH	5-Year % Change	10-Year % Change
Sign Language Studies	723	597	585	567	558	621	630	537	693	843	35.7	16.6
College Wide Totals	501,553	471,593	451,159	443,471	431,521	440,448	438,997	453,054	447,928	478,827	8.7	-4.5

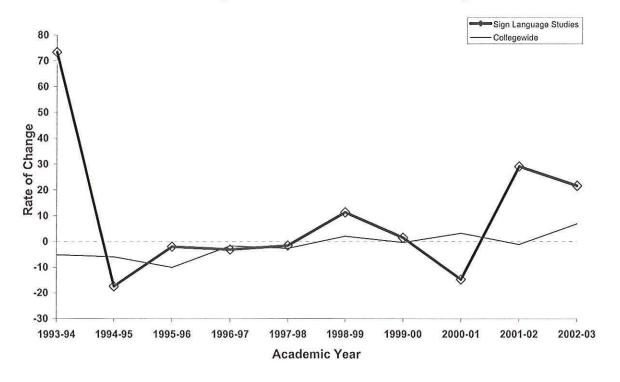


Oakland Community College Three-Year Moving Mean Sign Language Studies 1993-94 through 2001-02

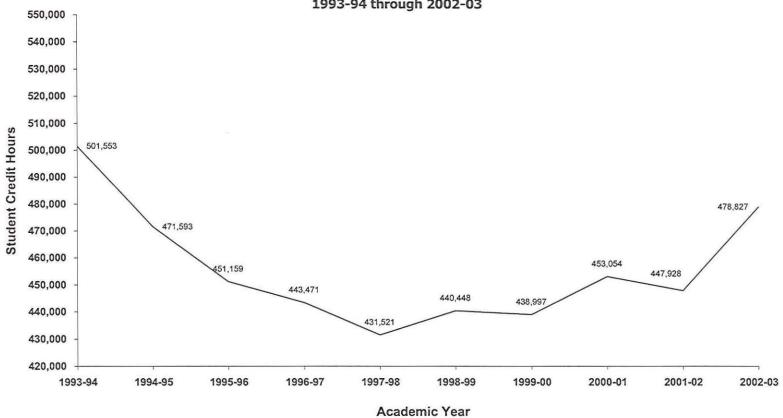
Actual SCH
Moving Mean



Rate of Change in Student Credit Hours 1993-94 through 2002-03



Oakland Community College Ten-Year Trend in Student Credit Hours College-Wide 1993-94 through 2002-03



1993-94	1994-95	1995-96	1996-97	1997-98	1998-99	1999-00	2000-01	2001-02	2002-03
501,553	471,593	451,159	443,471	431,521	440,448	438,997	453,054	447,928	478,827